

GAT MONTHLY MEMBERSHIP PROGRESS REPORT

Results as of: 12/31/2021

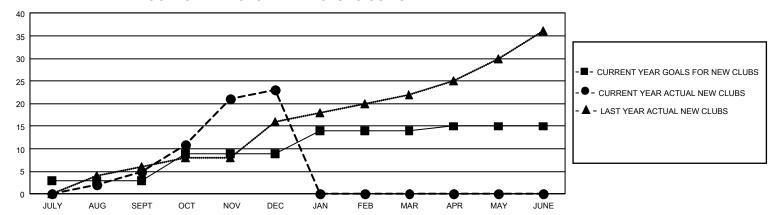
GMT Constitutional Area 7, Group C

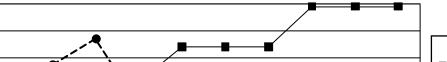
REPORT DOES NOT INCLUDE CLUBS IN UNDISTRICTED AREAS.

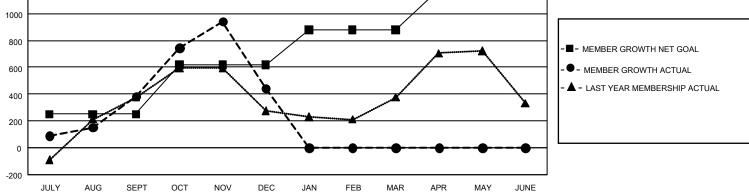
Clubs				Members			
RESULTS FOR 2021-2022				RESULTS FOR 2021-2022			
QUARTER	NEW CLUB GOAL	NEW CLUBS	DROPPED CLUBS	QUARTER M	IEMBER GROWTH NET GOAL	MEMBER GROWTH ACTUAL	DROPPED MEMBERS ACTUAL (including transfers)
JULY/AUG/SEPT	9	5	13	JULY/AUG/SEP	T 250	694	290
OCT/NOV/DEC	18	18	2	OCT/NOV/DEC	370	929	856
JAN/FEB/MAR	15	0	0	JAN/FEB/MAR	260	0	0
APR/MAY/JUNE	3	0	0	APR/MAY/JUNE	300	0	0

GOALS AND ACTUAL NEW CLUBS CUMULATIVE

GOALS AND ACTUAL MEMBERS CUMULATIVE







DROPPED CLUBS: 15		220 CLUBS OF 377 ADDED 1	GENDER DISTRIBUTION		
		OR MORE NEW MEMBERS	MALE	4,855 (43.87%)	
			FEMALE	6,212 (56.13%)	
DROPPED MEMBERS			NON BINARY	0 (0.00%)	
DECEASED	40		PREFER NOT TO ANSWER	0 (0.00%)	
CLUB CANCELLED	127		TOTAL FAMILY UNIT MEMBERS	3 2.821	
OTHER	979	CLICK HERE FOR	TO THE THINKE TO OTHER MEMBERS	_,	
TOTAL	1,146	CUMULATIVE MEMBERSHIP DATA	FAMILY MEMBERS PAYING HALF DUES 1,6		

1200